

The School Games Organiser network and Active Derbyshire are working together to create and publish a weekly programme of activities to help support schools to assist parents and carers to maintain an active routine for children and young people whilst at home or when socially distancing in essential care.

The weekly activities will be sport themed and include golf, football, tennis, orienteering, athletics, cricket, gymnastics, boccia, netball and badminton. All activities have been developed so everyone can have a go using equipment found in the home and in whatever space you have available.

Children and young people should engage in moderate-to-vigorous intensity physical activity for an average of at least 60 minutes per day across the week. This weekly resource will give simple ideas on how to be physically active with a different sport theme for 30 minutes each day. For ideas on how to achieve the remaining 30 minutes please visit the Active Derbyshire website or contact your local School Games Organiser by clicking on their logo within this resource.

This pack contains a schedule of suggested activity challenges for the week and daily activity cards. You do not have to do them in the suggested order or in fact do them all, if you really enjoy one day there is nothing stopping you doing that activity every day! However, if you do the personal challenge, we would encourage you to have a go at it each day and aim for improvement.

There will be a virtual competition each Friday, details of how to enter are shown on the schedule page and on the Friday activity card. The competition will be run at district and county level. There will be prizes for schools with the highest percentage of entries based on pupils on roll, certificates for all entrants and a prize draw after the last week for those who have entered 100% of the virtual competitions. Where permission has been granted, we may showcase entries, on the Active Derbyshire website, in our newsletter, on the Active Derbyshire Facebook, @Active Derbys Twitter account and with local media outlets. Please make sure that all activities are carried out in a safe manner and to government guidance re COVID-19.

We are very interested to receive your feedback so we can continue to do what works well but also make amendments to future weeks to ensure the resource is relevant and useful. Please send any feedback to derbyshireschoolgames@Activederbyshire.org.uk

RESOURCE PRODUCED
IN PARTNERSHIP BETWEEN



















INTRODUCTION TO

CRICKET



SOME KEY WORDS IN CRICKET

Duck, How's That!, LBW, Innings, No Ball

THE HISTORY OF THE GAME

Bat-and-ball games (or safe haven games) are field games played by two opposing teams, in which the action starts when the defending team throws a ball at a dedicated player of the attacking team, who tries to hit it with a bat. The best known modern bat-and-ball games are baseball and cricket.

The sport of cricket has a history beginning in the late 16th century. Having originated in southeast England, it became the country's national sport in the 18th century and has developed globally in the 19th and 20th centuries. International matches have been played since 1844 and Test cricket began, in 1877. Cricket is the world's second most popular spectator sport after football.

HERE ARE SOME FAMOUS ENGLAND PLAYERS, BUT WHICH ENGLISH COUNTY DO THEY REPRESENT?



Heather Knight

Ben Stokes





Jofra Archer

FIND OUT MORE...

There are many different forms of cricket – how many can you name?

Who are the current Men's and Women's Twenty20 World Champions?

For further resources please visit





www.dcfcricket.com

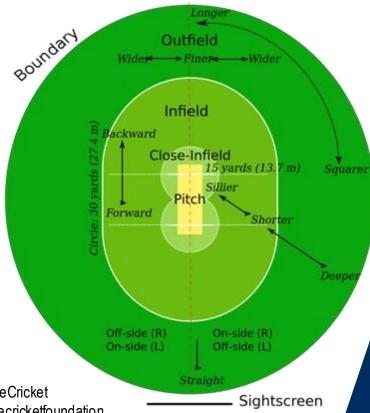
twitter: @CricketDerbys

Facebook: @DerbyshireCricket

Instagram: @derbyshirecricketfoundation

Here's what a traditional cricket pitch looks like!

Find out what these words mean and discuss with a member of your household - Run,



CRICKET

SECONDARY

60 minutes of moderate to vigorous physical activity each day helps us stay mentally and physically healthy

#stayhomestayactive

#stayinworkout

THURSDAY THINKING

Problem solving

Activity overview

Range Strike

FRIDAY FUN



Activity overview

Draw an action picture of your favourite sports person or yourself! Make it fun, colourful and imaginative

Once complete, submit your entry to www.activederbyshire.org.uk/forms/vie w/sgvc before 9:00am on Friday 19th June 2020 Earn points for your school and download your certificate.

Equipment needed

Lots of colours, paper and a pencil.

School Games value focus Passion

MONDAY MOVERS



Activity overview

- **Cool Catcher**
- **Brilliant Bowler**

Equipment needed

Ball, rolled-up socks, scrunched up tin foil in a ball shape Wickets, or something similar, e.g.: garden chair, washing basket

School Games value focus Teamwork

TUESDAY CHALLENGE



Activity overview

- **Bat Tap Challenge**
- **Batting Challenge**

Equipment needed

Ball, rolled-up socks or tin foil. Bat, racket or frying pan

School Games value focus Self Belief

The Best Batters in the World

Links to numeracy/literacy

WEDNESDAY WORKOUT

Between the wickets

Activity overview

Equipment needed

Pencil and paper

School Games value focus Determination

Equipment needed

Ball, rolled ed up socks or scrunched foil. Bat, racket or frying pan Wickets or similar object

School Games value focus Respect

RESOURCE PRODUCED IN PARTNERSHIP BETWEEN

















MONDAY MOVERS

COOL CATCHER



ACTIVITY

- How many catches can you make on your own?
- Throw the ball underarm up into the air and catch
- Try and throw the ball a little higher each time
- If indoors, can you throw the ball up to your head and catch it again

EQUIPMENT NEEDED

• Ball, rolled-up socks or tin foil





TOP TIPS

How can you demonstrate Determination throughout this challenge?

Push yourself to...

- 1. Get more catches
- 2. Higher throws
- 3. Try clap-catching

MAKEIT EASIER...

- Use a big ball.
- Throw and catch the ball with two hands.

MORE OF A CHALLENGE

 Use one hand, if that's too easy, can you throw and catch with your weaker hand.

MAKEIT INCLUSIVE

 Use a bigger ball, or use your arms to help catch the ball

LEAD OTHERS

 Can you teach someone else to catch successfully? Can they do it with one hand?

MONDAY MOVERS

Physical literacy/skills

BRILLIANT BOWLER

ACTIVITY

- Find a target object around your house or garden, that you can use as a wicket, e.g.: washing basket or garden chair
- Stand away from the object and bowl the ball overarm to hit the wickets https://youtu.be/gMMBAqFIDLq
- Each time you hit the wicket, take a step further back

MAKEIT EASIER...

- Stand closer to the wickets
- Bowl underarm https://youtu.be/PB7A
 PIToAQ4

MORE OF A CHALLENGE

 How far away from the wickets can you get.

EQUIPMENT NEEDED

- Ball, rolled-up socks or tin foil.
- Wickets or you could use some sort of target; such as: washing basket or garden chair





How can you demonstrate Teamwork throughout this challenge?

Ask someone in your family to stand behind the wickets to catch the ball

MAKEIT INCLUSIVE

- Use a table-top and roll the ball at objects
- Try rolling the ball, or use a bigger ball

LEAD OTHERS

 Can you teach someone else to catch successfully?



For underarm bowling, keep your eyes on the wickets to aim and hit the target.

To make the best catch, keep your eyes on the ball at all times

Why not try this now? Visit https://www.chancetoshine.org/teaching-resources for some free resources.

TUESDAY CHALLENGE

BAT TAP CHALLENGE



Personal Challenge

ACTIVITY

- How many times can you hit the ball with the bat by keeping it up! How many can you do in 30 seconds?
- Start with using both hands and then try each hand separately How many can you do whilst moving around the house or garden? https://youtu.be/SbopyuMGL_M

EQUIPMENT NEEDED

- Ball / rolled-up socks or tin foil
- Bat, tennis/badminton racket, frying pan or even use you hand

https://youtu.be/8jojxhkxgZU





OP TIPS

How can you demonstrate Self Belief throughout this challenge?

Stay positive and keep trying. Can you beat your previous score

MAKEIT EASIER...

 Try dribbling the ball (like a hockey dribble)

MORE OF A CHALLENGE

 Use the side of the bat OR a smaller surface of the object.

MAKEIT INCLUSIVE

 Using, your hand or knee, can you balance or bounce the ball/object?

LEAD OTHERS

 Can you challenge a family member to do more than you?

Keep you eye on the ball.

Keep practicing and try and beat your best score
Try and keep the ball low and close to the end of the bat.

Why not try this now? Visit 'Chance to Shine' or 'All Stars' for more ideas

TUESDAY CHALLENGE

BATTING CHALLENGE

Personal Challenge

ACTIVITY

- With your bat, pan or hand, ask someone to bowl a ball towards you
- We are going to try and hit the ball...
 - · Keep your eyes on the ball
 - Swing the bat back
 - As the ball arrives, swing the bat forwards.
 - · Follow through with your strike.
- Hit the ball back to the bowler with control. Ensure you have enough space https://youtu.be/ fe6AawZh-0

EQUIPMENT NEEDED

- Ball / rolled-up socks or tin foil.
- Bat, pan or even use your hand with the socks/tennis ball



15mins



How can you demonstrate Self Belief throughout this challenge?

Concentrate on the ball and your swing

MAKEIT EASIER..

 Hit the ball from the floor, or try hitting the ball off a toilet roll cylinder

MORE OF A CHALLENGE

- Set up some targets in the garden.
- Can you hit the ball into a bucket or bin?

MAKEIT INCLUSIVE

Use a bigger, softer ball/object

LEAD OTHERS

 Let your family have a go too! Can you share what you have been doing?



Keep your .eyes on the prize! Look at the ball to make contact with the bat

Why not try this now? Visit 'Chance to Shine' or 'All Stars' for more ideas

WEDNESDAY WORKOUT

Links to numeracy/literacy

THE BEST BATTERS IN THE WORLD



Thanks to Nottinghamshire County Cricket Club for these resources

EQUIPMENT NEEDED

CHANCE TO SHINE

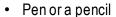


Look at the batters and answer the questions below

Matches	Innings	Not outs	Runs	Highest	Average
11	10	3	465	89	66.42 runs
23	22	6	911	148	56.93
17	16	2	758	121	54.14
18	18	2	992	178	62.00
17	17	2	978	140	65.20
23	21	5	925	109	57.87
17	15	3	616	128	51.33
15	13	1	598	83	49.83
	11 23 17 18 17 23	11 10 23 22 17 16 18 18 17 17 23 21 17 15	11 10 3 23 22 6 17 16 2 18 18 2 17 17 2 23 21 5 17 15 3	11 10 3 465 23 22 6 911 17 16 2 758 18 18 2 992 17 17 2 978 23 21 5 925 17 15 3 616	11 10 3 465 89 23 22 6 911 148 17 16 2 758 121 18 18 2 992 178 17 17 2 978 140 23 21 5 925 109 17 15 3 616 128

WOMEN

Batters	Matches	Innings	Not outs	Runs	Highest	Average
Ellyse Perry (AUS)	109	87	31	2998	112	53.53 runs
Stafanie Taylor (WI)	123	120	15	4561	171	43.43
Mithali Raj (IND)	203	183	52	6720	125	51.29
Suzi Bates (NZ)	121	115	12	4392	168	42.64
Laura Wolvaardt (SA)	44	43	7	1623	149	45.08
TammyBeaumont(ENG)	68	61	6	2259	168	41.07



Piece of paper



How can you demonstrate determination throughout this challenge?

Never give up! Use another piece of paper if you'd like to do more



TOP TIPS

Working with someone else can improve teamwork skills.

Why not try this now?

➤ Visit https://www.chancetoshine.org/teaching-resources for some free resources.

	Q1.	Name a	city	in	each	of the	countries	above?	?
--	-----	--------	------	----	------	--------	-----------	--------	---

Q2. Who do you think has the top three batting averages for the men & women players?

Q3. Who are the top two men and women for runs scored? ______

WEDNESDAY WORKOUT

Links to numeracy/literacy

BETWEEN THE WICKETS





How can you demonstrate determination throughout this challenge?



Keep going, even when you get tired.

ACTIVITY

- Set up two sets of wickets, if you don't have wickets just use two markers, or objects where the wickets would be positioned in a game of cricket.
- Set up the wickets or tins for example about three to five metres apart (use what space you have).
- · Ask someone to shout numbers between one and six. Once you hear the first number, make that number of runs. Example below
 - 1. Run six runs (one run = A to B)
 - 2. 30 seconds rest
 - Run four runs
 - 30 Seconds rest

Wicket A

- 5. Run two runs
- 6. 30 seconds rest
- 7. HOW MANY RUNS DID YOU **RUN IN TOTAL?**

TWO RUNS

ONE RUN



Wicket B

EQUIPMENT NEEDED

- Two wickets or marker/tins
- Try running with your bat, pan, umbrella!
- Pencil and paper for tracking your runs



Keep track of your score whilst you run, use a pencil and paper in your rest periods.

Why not try this now? Visit https://www.chancetoshine.org/teaching-resources for some free resources

MAKEIT EASIER.

Use smaller numbers, maybe between one and three

MOREOF A CHALLENGE

- Take short rests (15 seconds for example)
- Use a larger number range, e.g.: one to ten
- Ask someone in your house to shout random numbers for you

MAKEIT INCLUSIVE

- Use paper or a board to signal the number of runs
- Ask someone to support or help?

LEAD OTHERS

- Other people in your house can get involved in the game.
- You be the teacher!

THURSDAY THINKING



RANGE STRIKE





- So now we are allowed out a little more, for this challenge we are going to head to a wide-open space, the park for example. Please always adhere to government guidelines
- Encourage your family and household members to get down the park, find a large space.
- The Game Range Strike (see next page for set up)
 - · Bat from a cone
 - Someone can bowl the ball, or you can hit from a toilet roll.
 - Set up three zones;
 - ZONE 1: 5-10 metres away 2 POINTS
 - ZONE 2: 10-15 metres away 6 POINTS
 - ZONE 3: 15+ metres away 10 POINTS
- Aim is to try and hit the ball as far as you can.
- Take six shots (an over) and then swap with someone else if you can.

EQUIPMENT NEEDED

- A ball, bat, pan or object you can use to hit the ball off a toilet roll.
- Three or more cones/zones/areas marked as mini boundaries



TOP TIPS

Keep your eyes on the ball.
Aim for spaces
See how many runs you can score before the fielders
get the ball back to the toilet rolls
Make sure you are in a safe space away from anything breakable

Why not try this now? Visit All Stars, Chance to Shine and the England Cricket Board on their social media pages on Twitter and Facebook.



How can you demonstrate Respect throughout this challenge?

Respect yourself and respect others and respect your surroundings in this game. Respect the rules and work together.

MAKEIT EASIER...

- If you can't find a big space, use the garden as best you can. Example: hit
 the ball from the floor OR you could try aiming for accuracy i.e. scoring
 points by hitting a tree or landing the ball in a bin.
- WATCH OUT FOR THOSE WINDOWS!

MORE OF A CHALLENGE

- Try throwing your own ball up in the air to bat, rather than hitting from a tee.
- OR you could try having a bowler to bowl the ball to you if you have multiple players.

MAKEIT INCLUSIVE

- Try focusing on the batting and ask someone else to run for you.
- If you are at home, try hitting the ball around the garden
- · Use a tennis racket or softer ball

LEAD OTHERS

• Lead your family or household in this game, organise players into positions and arrange change overs so that everyone can have a turn.

CRICKET



Problem solving



Range Strike (Set Up)

Large Space

Don't worry if you don't have fielders, just try and hit the ball into the zones for points

Zone 3



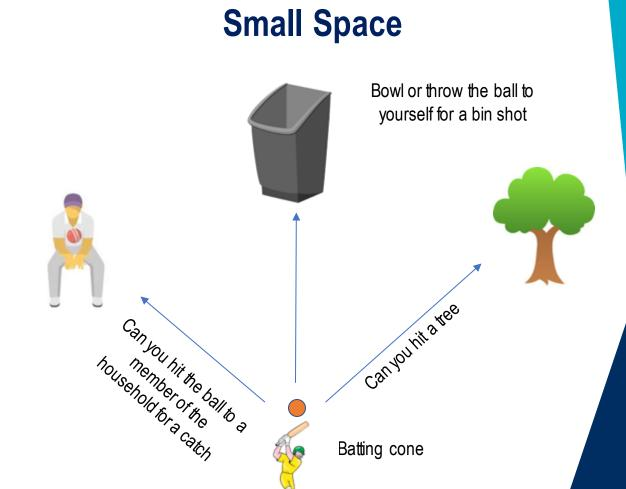
Zone 2



Zone 1







FRIDAY FUN

Virtual competition

ACTIVITY

Virtual CRICKET Competition

Draw an action picture!

- Draw an action picture of a cricketer, sportsperson, or even yourself with a small paragraph stating your passion for sport; why you love sport and what it has given to you. This could also be a memory or positive experience you have had through PE, sport, or physical activity
- Once complete, submit your entry, download your certificate and earn points for your school the school with the most entries per children on roll will receive an equipment voucher. Submit your entry to www.activederbyshire.org.uk/forms/view/sgvc before 9:00am on Friday 19th June 2020. Earn points for your school and download your certificate

EQUIPMENT NEEDED

- · Pen, pencil and crayons
- Anything you feel could help create your action picture



How can you demonstrate Passion throughout this challenge?



Inspiration for your sports personality could come from something you have seen on TV or experienced yourself.

In your short paragraph. Let your passion for sport capture your imagination

Express your emotions through different use of colours in your artwork

Why not try this now?

> Visit 'Chance to Shine' or 'All Stars' for more ideas



Image thanks to www.vecteezy.com

MAKEIT EASIER...

 Use your own photo, one your parents might have, or do some research to find your sportsperson to draw

MORE OF A CHALLENGE

- Produce your piece of art in the style of a famous artist
- Use your own imagination to create your own picture from memory

MAKEIT INCLUSIVE

Don't be afraid to ask for help or get other people involved in your creation

LEAD OTHERS

• Get other people in your house involved in a piece of artwork of their own. Who are their inspirational people?